BARENT STATES OF COLLECTION 2024

WITH THE NEW CASTLE COLLECTION

Made in Germany



Selected decors now with special MOISTURE **PROTECTION.**

2 My FLOOR

Decor overview	4
Moisture protection	7
Interview with Conrad Huhn	8
Environment	11

MY FLOOR Collection

Residence	56
Villa	48
CASTLE	40
Chalet	32
COTTAGE	20
Lodge	12

Accessories	64
	e i

Collection 2024

When elegance meets rustic nonchalance and nautical style meets La Dolce Vita in a stylish, feel-good atmosphere with a solid practicality – and the choice is yours!

The MY FLOOR Collection 2024 unites elegant design and the authentic look of real wood with the advantages of a top-quality, modern laminate floor. It is tough, low-maintenance and durable. Whether you prefer the feel of life by the sea or the urban elegance of a town house, MY FLOOR has just the floor to make you feel good, without compromise on quality or appearance.

Our decors are original and, in the truest sense of the word, sublime. The different surface structures promise variety. Our decorative imprints create an authentic wood-look which is second to none. All floors from MY FLOOR are extremely durable and have the highest abrasion class rating.

For the sake of the environment, we source our wood from sustainable forests. All of our products are made from natural, renewable raw materials and low-pollution wood-based materials. We keep the manufacturing chain lean and efficient: our energy management is certified and particularly resource-saving.

And now: you can enjoy the new MY FLOOR Collection 2024 and be inspired by our living styles.

Made in Germany Lodge











COTTAGE



pp. 32–39	pp. 40–47	pp. 48–55	pp. 56–63	MY FLOOR 5
Chalet	CASTLE	Villa	Residence	
M1005 36 M1024 37	NEW MH1001 44	M1201 52 M1231 53	ML1008 60 ML1016 61	
M1008 36 M1025 38	NEW MH1002 44	M1203 52 M1233 54	ML1010 60 ML1018 62	
M1019 36 M1026 35	NEW MH1003 44	M1204 52 M1234 54	ML1011 60 ML1019 62	
M1022 37 M1027 38	NEW MH1004 43	M1206 53 M1235 54	ML1012 61 ML1031 59	
M1023 37		M1221 53 M1236 51	ML1013 61 ML1032 62	





Our moisture protection

We have made the best even better: high-quality décors from the Chalet, Castle, Villa and Residence laminate collections have been optimised in order to withstand moisture penetration even longer. The resin-rich pine from Mark Brandenburg forest and special gluing processes ensure significantly reduced swelling of the laminate flooring.



The natural product is particularly suitable for children and pets who are in frequent contact with the laminate flooring. It can easily forgive a mishap or two.



Laminate flooring is usually to be cleaned by means of a damp wipe. The floors with moisture protection can be easily cleaned with a damp mop.



Like all wood-based products, this laminate flooring will react to the moisture and expand or contract accordingly. Although designed for improved resistance to water and moisture, it is not waterproof and excessive wetting and standing water should be avoided.

Suitable for rooms with high humidity.

Not suitable for outdoor areas, rooms with permanently high moisture load, e.g. shower cubicles, saunas and rooms with floor drains.

An eye for detail and the big picture

Conrad Huhn has been at SWISS KRONO TEX for almost 30 years and as Flooring Production Manager, he and his team ensure that production runs smoothly in the manufacture of MY FLOOR floors. He gave us a brief glimpse of his average day:

As Production Manager, you must have a lot to coordinate and so much to keep an eye on. What does this all consist of for you?

We produce between 170,000 m² and 215,000 m² of floors every day; that's an impressive quantity of ecologically sustainable floors for healthy living. 7 floor production systems alone have to be coordinated for the various products. Added to this, there is tool management and tool technology. In addition, goods inwards and inventory management for semi-finished and finished goods must of course be monitored. Our team consists of 130 employees. As a result, everything is very well coordinated. There's a fairly broad range of different laminate flooring – MY FLOOR alone has 6 different collections of varying lengths, thicknesses and widths. How do you manage the many different orders from all round the world?

The available capacity required to supply our customers has to be continuously coordinated with Sales. The major task is to find a cost-effective balance between the needs of customers and the optimisation of processes. It's a constant challenge not to lose the necessary flexibility, and this keeps us on our toes. By optimising processes, we were able in the last few years to steadily boost the efficiency of the 7 floor production systems.

Every one of our 7 floor production systems has its specific technical characteristics – e.g. specialising in entry level products up to 8 mm or suitable for additional product finishing with footfall sound insulation film, products with and



The daily variety and new challenges associated with the development of new technologies and man management are exciting. It's gratifying to be able to pass on my accumulated experience.

Conrad Huhn

without V-shaped joints, special varnish or for especially thick, long or wide panels, etc. This enables us to respond quickly and flexibly to different customer requests and orders and to offer such a large variety of floors.

So what production steps are required to make a panel?

Round timber from sustainably managed forests is processed into wood fibre and then pressed to form high-density fibreboard (HDF) using a small amount of formaldehyde-free adhesive. The decor is either attached to this substrate or printed directly onto it. Then the panel is sealed with melamine and given a surface texture. These large-format, semi-finished products are then cut to blanks on the panel saws. The profile is then milled to the specified length and width with a special varnish applied to the edge to match the decor, and, if necessary, the floor is given footfall sound protection – depending on the product. There's a nice illustration of the structure of a panel at the end of this brochure. The automated quality control of the panels is of course very important at the end, before they are packaged.

And now for a few more figures please: What can your floor production systems manage per month on average?

On all 7 of our floor production systems, the material is changed 950 times a month and the decor 690 times. The thickness is changed 50 times a month, the colour of the V-shaped joint 250 times and the profile 23 times. So there's no danger of boredom setting in with us.



And without compromise to the environment!

MY FLOOR has made a voluntary commitment to full transparency. This means that we take the environmental sustainability of our products as seriously as maintaining the highest standards of quality and giving outstanding value for money.

Our environmental policies focus on ecological efficiency – for the whole life cycle of any given product that leaves our factory. We process certified raw materials sourced from sustainably managed forests and check the environmental impact of every stage of production. We produce high-quality and very long-lasting laminate flooring, and also take care of eco-friendly disposal. Our Environmental Product Declaration (EPD) makes information on the environmental credentials of our wood-based products freely available. The EPD is awarded by the Institut Bauen und Umwelt and is an internationally recognised ecolabel in accordance with ISO 14025.

And because we want to keep things this way, we give our staff regular training in awareness and knowledge of environmental matters. We are always striving for better – for you and for our environment. As a result, we are proud to have been awarded Blue Angel environmental certification.



www.blauer-engel.de/UZ176
low emissions and pollutants
wood from sustainable forestry
no adverse impact on health in the living environment











Waves rushing. Fresh sea air surrounds you. The sun warms the tip of your nose. Immediately you begin to relax ... Bring that beach holiday feeling into your home with the MY FLOOR Lodge Collection.

The decors in the Lodge Collection look natural and rustic. They exude pure love of life. As free and happy as a day at the beach. Whether light, dark or casual tile design, our designs are extremely diverse. Finding it difficult to make up your mind? Even better, our decors can also be easily combined and harmonise perfectly with one other.

Dimensions: 1,380 mm × 193 mm


Decors: 6

Panels per carton: 8 = 2.131 m²

Cartons per pallet: 56 = 119.32 m²













Oak Silver Lodge | M8015 | MX | 1-Strip

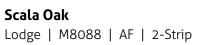


Mailand Oak Lodge | M8086 | AF | 3-Strip



DaVinci Lodge | M8087 | UL | 1-Strip







Wild Lodge | M8112 | AF | 1-Strip

MY FLOOR 17

Lodge





Lodge



COTTAGE

A glass of wine, a good book, a cosy fire crackling in the fireplace. What more do you need for a peaceful end to the day? The flickering of the fireplace bathes the room in a beautifully warm light. Your new floor from the MY FLOOR Cottage Collection shimmers subtly and its embossed grain is fine and elegant. This will make you long for the evening, every day anew ...

All Cottage Collection floors exude an incomparable sense of comfort and are full of character. An effect that could only be matched by solid wood floors. And, if a small spark jumps out of the fire, it's no problem at all. Our laminate floors are flame-retardant and hard-wearing.

Page 22–26	Page 27–30	
Dimensions: 1,380 mm × 193 mm	Dimensions: 1,380 mm × 244 mm	
Decors: 8	Decors: 12	
Panels per carton: 8 = 2.131 m ²	Panels per carton: 8 = 2.694 m ²	8mm AC5/32
Cartons per pallet: 56 = 119.32 m ²	Cartons per pallet: 42 = 113.138m ²	







Atlas Oak Cottage | MV807 | ER | 1-Strip


24 My FLOOR



Atlas Oak Beige Cottage | MV808 | ER | 1-Strip



Oak Turin Cottage | MV854 | AF | 1-Strip



COTTAGE





Gunray Walnut Nature Cottage | MV8115 | ML | 1-Strip



Harbour Oak Cottage | MV820 | ER | 1-Strip




Harbour Oak Grey Cottage | MV821 | ER | 1-Strip



Harbour Oak Beige Cottage | MV839 | ER | 1-Strip

My FLOOR 27





Montmelo Oak Silver Cottage | MV857 | ER | 1-Strip



Tormes Oak Cottage | MV895 | ER | 1-Strip



Duero Oak Cottage | MV899 | ER | 1-Strip



Sauerland Oak Nature 244mm Cottage | MV8118 | ER | 1-Strip



Sauerland Oak Beige244mmCottage | MV8119 | ER | 1-Strip



Sauerland Oak White 244mm Cottage | MV8120 | ER | 1-Strip



Our decor of the year 2024

Gnarrenburg Oak Nature – MV8116

A cosy home that you won't want to leave: That's what our MY FLOOR Cottage collection creates. Its shooting star is definitely Gnarrenburg Oak Nature. Our decor of the year creates an incomparable cosiness. You can almost hear the fire crackling in the fireplace and see this floor shimmering matt in the warm light. Can you feel a sense of relaxation enveloping you?

Gnarrenburg Oak Nature is also a true chameleon. The warm colours of the high-quality natural flooring in an authentic real wood look alternate between various shades of beige and brown, interspersed with a soft grey textured embossing. Just like a varied landscape, you will certainly not be able to get enough of it.



Chalet

Do you love the rustic alpine atmosphere? Up there in the mountains, everything seems just that bit easier and more original. Enjoying a hearty snack after a long hike. Telling stories until late in the evening and even enjoying a vigorous "Schuhplattler". The high-quality floor from the MY FLOOR Chalet collection takes it all in its stride. It is tough, hard wearing and even forgiving of dancing on the parquet, erm – laminate.

The decors of the Chalet Collection also create a rustic ambience in your home. Combine it, for example, with simple wood furniture, linen and leather, or dare to try an atmospheric mix of antique and modern furniture.

Dimensions: 1,380 mm × 193 mm

Decors: 9

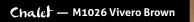
Panels per carton: 6 = 1.598 m²

Cartons per pallet: 56 = 89.49 m²





* Minimum requirement for the underlay material is CS 60kPa and DL 2 according to EN 16354.



84 -


No.

lip

.

Sec.

ALLO





Chestnut Chalet | M1005 | ER | 1-Strip

36 MY FLOOR



Chestnut Nature Chalet | M1008 | ER | 1-Strip



Girona Oak Chalet | M1019 | ER | 1-Strip



Arizona Oak Grey Chalet | M1022 | ND | 1-Strip



Cinerea Beige Chalet | M1023 | ND | 1-Strip



Ruby Oak Silver Chalet | M1024 | ER | 1-Strip

MY FLOOR 37





Concrete Grey Chalet | M1025 | ND | 1-Strip



Vivero Dark Chalet | M1027 | ND | 1-Strip



My FLOOR 39





CASTLE

Discover a new elegance of living. With Castle in the characteristic herringbone look, a touch of the Wilhelminian style finds its way into the modern home. The trendy floor with the innovative installation technique also transforms your living space into an inviting foyer. Available in a variety of shades, Castle can be combined with almost any interior style, adding a light-footed nuance of art deco to even the most minimalist ambience.

With Castle we have a completely new presentation and installation form for the experienced Do-it-yourself application. The easy to handling two-piece set makes laying an elaborate-looking floor covering easier than expected, also thanks to modern CLIC system.

Dimensions: 665 mm × 133 mm

Decors: 4

Panels per carton: 10 = 0.884 m²

Cartons per pallet: 96 = 84.48 m²



10 mm | AC5/33*

A MB



* Minimum requirement for the underlay material is CS 60kPa and DL 2 according to EN 16354.

NEW COLLECTION 2024

MY FLOOR

CASTLE — MH1004 Montmelo Oak Silver

0

0

G

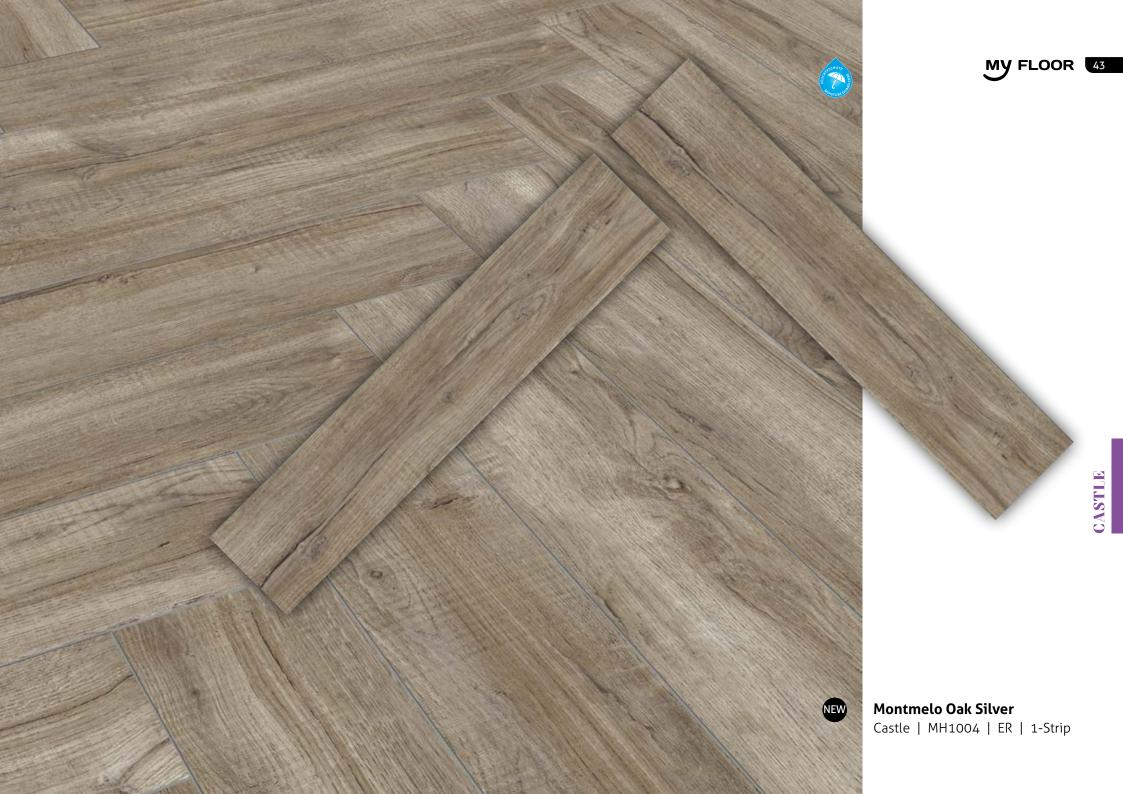
12

0

42 My FLOOR

R

-





Chestnut Nature Castle | MH1001 | ER | 1-Strip

44



Girona Oak Castle | MH1002 | ER | 1-Strip



Prestige Oak Grey Castle | MH1003 | ER | 1-Strip









Villa

The villa has been perched on the small Tuscan hill for several centuries. It has seen a lot during this time: happy family celebrations, opulent dinners and romantic candlelight dinners. Its style has hardly changed over time – it has always been timelessly elegant. The MY FLOOR Villa Collection combines this classic elegance with understated glamour that effortlessly enhances every room.

Do you value exclusive quality? Allow yourself to be seduced by the noble wood look of the Villa Collection and create your own space with its stylish beauty. And don't forget that it also makes an impressive statement in a business setting.

Dimensions: 1,375 mm × 188 mm

Decors: 10

Panels per carton: 5 = 1.293 m²


Cartons per pallet: 56 = 72.38 m²





* Minimum requirement for the underlay material is CS 60kPa and DL 2 according to EN 16354.









Atlas Oak Nature Villa | M1201 | ER | 1-Strip



Harbour Oak Villa | M1203 | ER | 1-Strip



Harbour Oak Grey Villa | M1204 | ER | 1-Strip





Timeless Oak Grey Villa | M1206 | ER | 1-Strip



Pettersson Oak Dark Villa | M1221 | ER | 1-Strip



Villa

Farm Oak Beige Villa | M1231 | ND | 1-Strip





Lybia Oak Grey Villa | M1233 | ND | 1-Strip



Opal Oak White Villa | M1234 | ER | 1-Strip



Concrete Nature Villa | M1235 | ND | 1-Strip





56 My FLOOR

THE R. LANSING

and the second second second second

Residence

Say goodbye to the mundane. You will create an extraordinary ambience with our highlight: urban, stylish and graceful at the same time. Residence is our very special collection, our masterpiece. The extra wide and unusually long panels; the authentic, elegant, natural wood look and the excellent quality of this floor speak all for themselves.

Our MY FLOOR Residence Collection will thrill you. It lies in your room, exuding self-confidence, modernity and exclusivity. You won't just walk across the floor, no, you'll swagger. It goes without saying that the floors are robust, not light-sensitive and comfortable to walk on.

Dimensions: 1,845 mm × 244 mm

Decors: 10

Panels per carton: 4 = 1.80 m²

Cartons per pallet: 42 = 75.6 m²





* Minimum requirement for the underlay material is CS 60kPa and DL 2 according to EN 16354.

Residence — ML1031 Mountain Oak Creme

1000

58 MY FLOOR

a a a

11.F

1.15

EBH

1 8 8

1x

minn

- Tom

(#







Makro Oak Nature Residence | ML1008 | ER | 1-Strip



Makro Oak Brown Residence | ML1010 | ER | 1-Strip



Makro Oak Grey Residence | ML1011 | ER | 1-Strip





Makro Oak Light Residence | ML1012 | ER | 1-Strip



Highland Oak Silver Residence | ML1013 | ER | 1-Strip



Highland Oak Titanium Residence | ML1016 | ER | 1-Strip





Makro Oak Beige Residence | ML1018 | ER | 1-Strip



Makro Oak Light Grey Residence | ML1019 | ER | 1-Strip




Mountain Oak White Residence | ML1032 | ER | 1-Strip




MY FLOOR 63

Skirtings & accessories

64 MY FLOOR







ACCESSORIES FOR SKIRTING BOARD KTEX 1

- 1 External corner piece (2 pcs per packet)
- 2 Internal corner piece (2 pcs per packet)
- **3** End cap (1 × left and 1 × right per packet)
- 4 Connector (2 pcs per packet)

BOX 10 packets

Available in these colours: light brown, dark brown, white, silver and stainless steel look

Skirtings & accessories





18 × 80 × 2,400 mm

PACKET 8 pcs PALLET 35 packets



SKIRTING BOARD KTEX P MDF, white, profiled, paintable

18 × 80 × 2,400 mm

PACKET 8 pcs PALLET 35 packets



CORNER PIECE FOR SKIRTING BOARDS KTEX F AND KTEX P

22 × 22 × 82 mm

PACKET 2 pcs Available in white decor.



My FLOOR 65

Other skirtings 66 MY FLOOR **SKIRTING BOARD KTEX 5 SKIRTING BOARD KTEX 10 SKIRTING BOARD KTEX 11 SKIRTING BOARD KTEX 12** MDF MDF MDF, for attachment system MDF, for attachment system 21 × 70 × 2,400 mm 15*/19.5** × 50 × 2,400 mm 15 × 70 × 2,400 mm 10 × 58 × 2,400 mm **SKIRTING BOARD KTEX 13 SKIRTING BOARD KTEX 14 SKIRTING BOARD KTEX 15 SKIRTING BOARD KTEX 16** MDF, for attachment system MDF, for attachment system MDF MDF 16 × 58 × 2,600 mm 17 × 70 × 2,600 mm 16 × 80 × 2,600 mm 15 × 78 × 2,400 mm **SKIRTING BOARD KTEX 19 SKIRTING BOARD KTEX 17 SKIRTING BOARD KTEX 18 SKIRTING BOARD KTEX 20** MDF, for attachment system MDF MDF, for attachment system MDF ſſ 13.5*/19** × 40 × 2,400 mm 18 × 40 × 2,400 mm 18 × 90 × 2,400 mm 17 × 17 × 2,400 mm **SKIRTING BOARD KTEX 22 SKIRTING BOARD KTEX 23 SKIRTING BOARD KTEX 24 SKIRTING BOARD KTEX 21** MDF MDF MDF MDF 6 × 25 × 2,600 mm 12 × 12 × 2,400 mm 16 × 16 × 2,400 mm 4 × 45 × 2,400 mm

Insulation underlays

My FLOOR 67





BASIC Foam-based 25,000 × 1,000 × 2 mm **1 PACK** 4 rolls = 100 m² **1 PALLET** 40 rolls

BASIC PLUS Foam-based with flat laminated PE foil 25,000 × 1,000 × 2 mm 1 PACK 4 rolls = 100 m² 1 PALLET 40 rolls



PREMIUM SOUND PU-based with foil lamination

8,500 × 1,000 × **1.8 mm 1 PACK** 1 roll = 8.5 m² **1 PALLET** 40 rolls Meets the minimum requirements for collections with abrasion class 33 .



SUPERIOR SOUND PU-based with foil lamination Meets the minimum very requirements for collections with abrasion class 33 .

5,500 × 1,000 × **2.8 mm 1 PACK** 1 roll = 5.5 m² **1 PALLET** 40 rolls

68 MY FLOOR

Panel construction

The panels for our laminate flooring are made up of at least four sturdy layers. These guarantee the durability and excellent quality of MY FLOOR. This is how we create long-lasting floors for all requirements.



- A The upper surface of the flooring features a particularly wear-resistant overlay protection film.
- B The overlay protection film is pressed together with the individual, hardened decorative film to form a hard-wearing surface.
- **G** The base layer is a wood fibreboard.
- On the underside of the base board, a moisture-resistant stabilisation film ensures the structural stability of the MY FLOOR laminate flooring.

Laying tips

MY FLOOR 69





- ✓ even easier to lay
- ✓ 50% time saving
- ✓ no hammer, push block or pull bar required
- \checkmark safe and robust
- ✓ can be walked on immediately



The CLIC system makes laying this floor child's play: with just one finger, panels lock audibly into place. Simply unpack, lay, click and finish – without the least exertion or any additional tools.

For more laying tips, we recommend our YouTube videos at **> video.my-floor.com**



AC 5/32

A laminate floor's resistance to wear is given as an abrasion class, e.g. AC 5. Here, the number 5 indicates that it will not show signs of abrasion for a considerable length of time. The wear class figure indicates the level of use for which the laminate is suitable. 32 represents average commercial use and 33 is for heavy commercial use.

Floors with these symbols have the following properties:



All floors use the CLIC system. Simple to lay with no need for a hammer, tapping block and crowbar. Safe and stable, you can walk on them right away.



These panels have a 45° bevelled edge all the way round. Putting them together creates a V-shaped groove, which replicates the character of natural wooden floorboards.



Fast installment thanks to an easy-to-use interlocking system for the long and short sides of the boards.



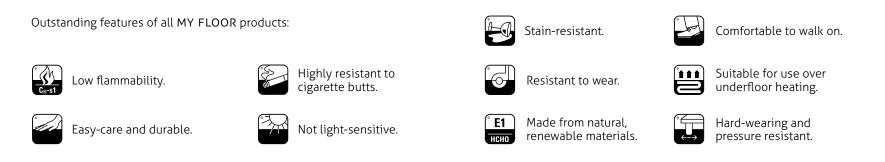
These panels have a special surface structure.



Decors with this symbol are antistatic.



Decors with this symbol have got a special Moisture Guard.



Layout of the surfaces:











Legal information

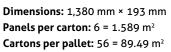
Contents by SWISS KRONO TEX GmbH & Co. KG, Wittstocker Chaussee 1, 16909 Heiligengrabe. Pictures can differ from original product.

MY FLOOR COLLECTION OVERVIEW

Dimensions: 1,380 mm × 193 mm Panels per carton: 8 = 2.131 m² Cartons per pallet: 56 = 119.32 m²



Dimensions: 1,380 mm × 193 mm / 244 mm **Panels per carton:** 8 = 2.131 m² / 2.694 m² **Cartons per pallet:** 56/42 = 119.32 m²/113.138 m²



CASTLE

Dimensions: 665 mm × 133 mm Panels per carton: 10 = 0.884 m² Cartons per pallet: 96 = 84.48 m²

Villa

Dimensions: 1,375 mm × 188 mm Panels per carton: 5 = 1.293 m² Cartons per pallet: 56 = 72.38 m²



Dimensions: 1,845 mm × 244 mm Panels per carton: 4 = 1.80 m² Cartons per pallet: 42 = 75.6 m²

8 mm | AC 5/32














MY FLOOR STRUCTURES





AF AUTHENTIC FLOOR naturally living wood structures

ER REGISTERED EMBOSS genuine wood appearance due to consistence between pattern and embossing



ML MATT LOOK with a waxed look & feel



ND NATURAL DEEP Natural depth with a convincing feel



MX MATRIX deep structure embossing with typical wood matt/gloss contrast



UL USED LOOK with apparently signs of wear and tear

